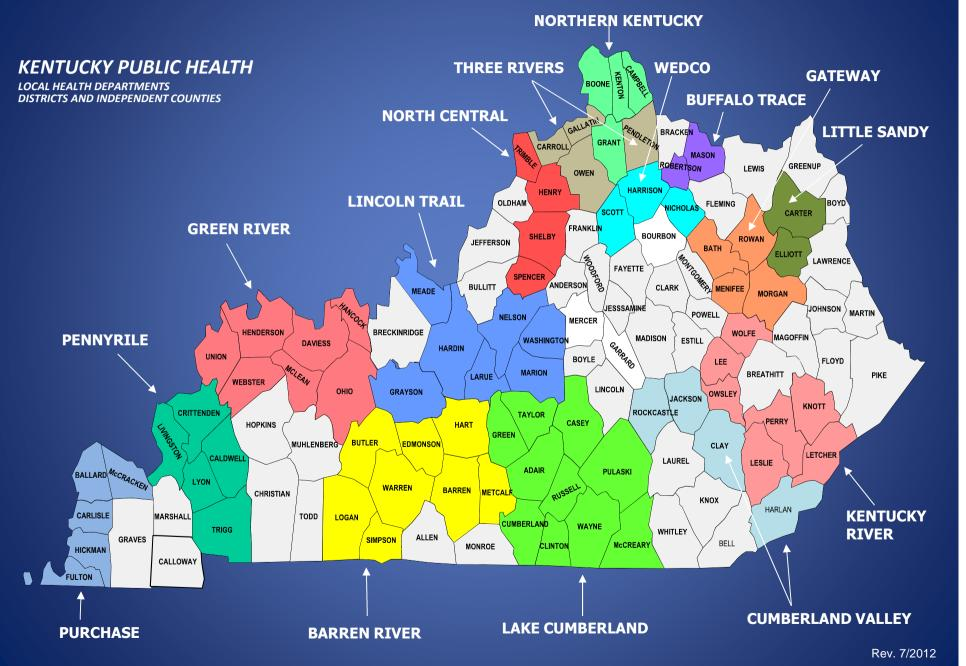
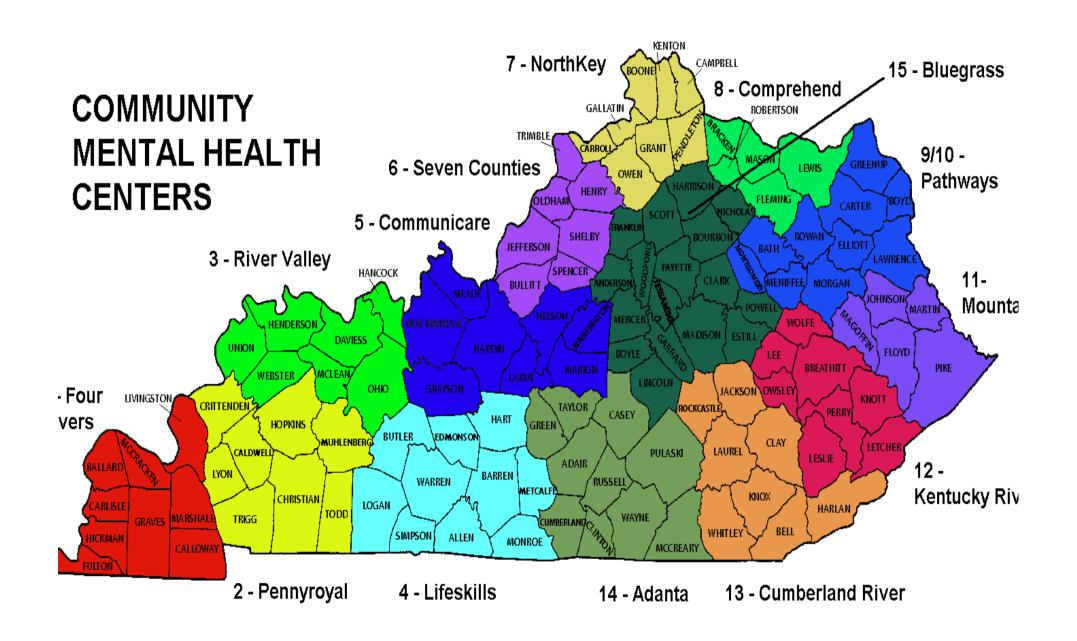
Medicaid Forum

Managed Care Region 7 & 8
Morehead State University

Division of Administration & Financial Management





CMHC Clients Served

SFY	Clients Served		
2007	166,268		
2008	166,751		
2009	170,480		
2010	174,246		
2011	176,742		
2012	179,711		

Clients Served by Comprehend

SFY	Clients Served		
2007	4,130		
2008	4,122		
2009	4,174		
2010	4,179		
2011	4,180		
2012	4,231		

Clients Served by Pathways

SFY	Clients Served		
2007	12,890		
2008	13,286		
2009	13,730		
2010	13,771		
2011	14,364		
2012	14,014		

KY River

20109,816

20119,546

20129,380

Mountain Comp

201011,018

2011 10,375

201210,771

Cumberland River

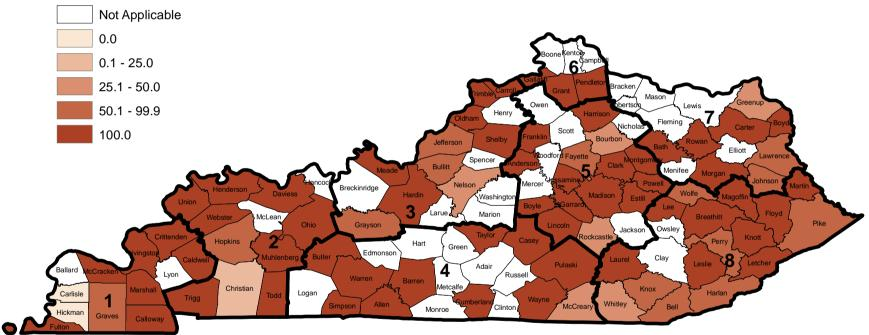
201013,418

2011 14,233

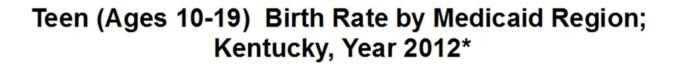
201213,739

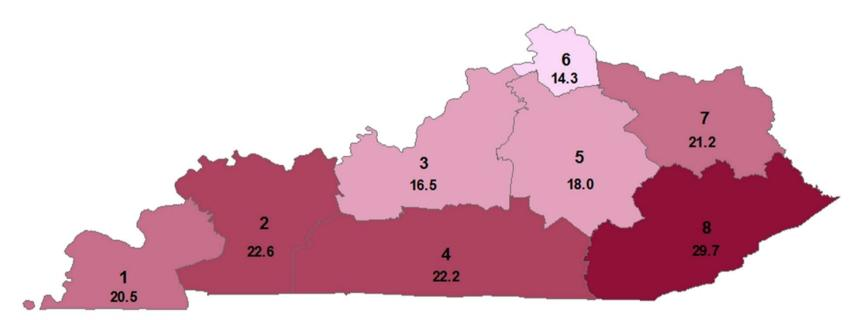
Percent Referral for HANDS Participants Testing Positive on the Edinburgh Postnatal Depression Scale (EPDS) in 2012 by County and Medicaid Managed Care Region

Percent Referral

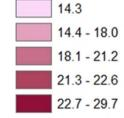


Data Sources: Kentucky Dept. for Public Health, Division of Maternal and Child Health, HANDS Program **Not Applicable Definition**: Either participants were not screened using EPDS or no participants tested positive





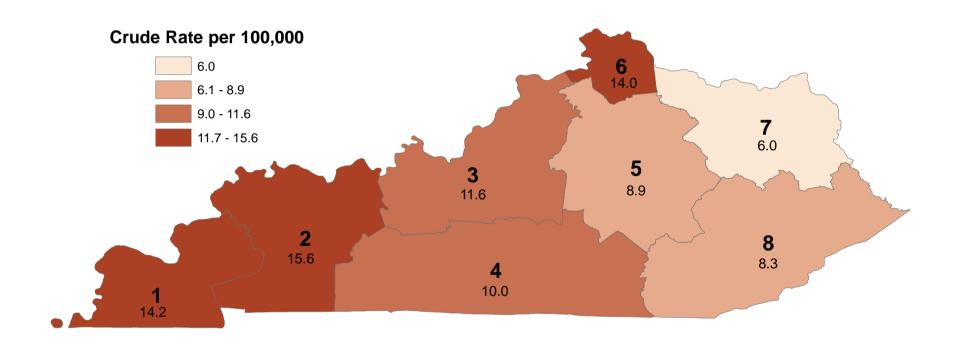
Rate per 1,000



*2012 data is preliminary and numbers could change Rate is per 1,000 female population aged 10-19 Data Source: Kentucky Vital Statistics Files, Live Birth Certificate Files, Year 2012; US Census Bureau, Population Estimates for Kentucky by single year of age, gender, and county of residence Note: 2011 estimates were used as 2012 estimates are currently not available

Map created by Tracey Jewell, DPH, MCH April 30, 2013

Suicide Rates for Ages 15-24 by Medicaid Managed Care Region, Combined Years 2008-2011



Data Sources: Kentucky Dept. for Public Health, Office of Vital Statistics Death Files and the Kentucky Injury Prevention and Research Center (KIPRC). Data from 2009-2011 are preliminary. Rates are included by region of residence.

Kentucky Total: 10.9 per 100,000

Prevalence of Self-Reported Chronic Conditions among Adults (aged 18+) with and without a Diagnosed Depressive Disorder

Medicaid Managed Care Organization (MCO) Region 7

Source: Kentucky Behavioral Risk Factor Surveillance System (BRFSS), 2011

	Adults with a Diagnosed Depressive Disorder		Adults without a Diagnosed Depressive Disorder	
	%	95% CI	%	95% CI
Arthritis	51.2	42.3 - 60.1	32.7	28.6 - 36.8
Asthma	18.9	12.8 – 25.0	8.8	6.4 –11.2
COPD	19.8	14.0 - 25.6	10.1	7.6 – 12.6
Diabetes	19.5	13.9 – 25.1	12.7	10.0 – 15.3
Heart Disease	11.2	6.6 - 15.8	5.5	4.0 - 7.0
Hypertension	47.5	38.8 - 56.1	39.6	35.1 – 44.1
Obesity	43.9	35.0 – 52.8	31.0	26.4 – 35.6

Definition of Diagnosed Depressive Disorder:

Prevalence of Self-Reported Chronic Conditions among Adults (aged 18+) with and without a Diagnosed Depressive Disorder

Medicaid Managed Care Organization (MCO) Region 8

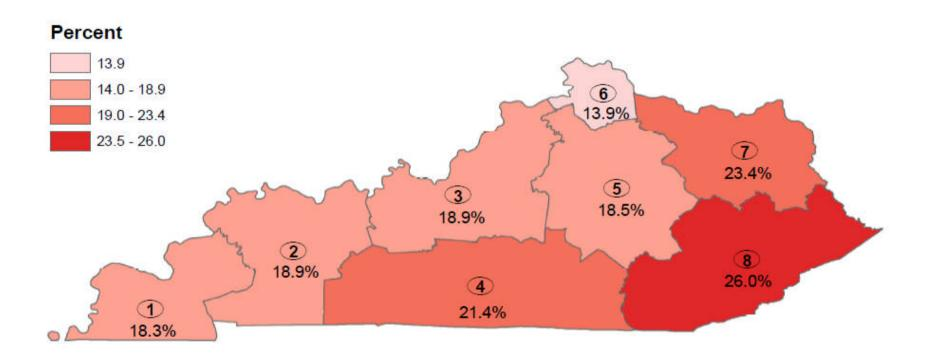
Source: Kentucky Behavioral Risk Factor Surveillance System (BRFSS), 2011

	Adults with a Diagnosed Depressive Disorder		Adults without a Diagnosed Depressive Disorder	
	%	95% CI	%	95% CI
Arthritis	68.1	61.7 – 74.5	37.5	33.6 - 41.4
Asthma	19.9	14.7 – 25.2	10.6	8.3 – 12.8
COPD	27.8	21.8 - 33.8	10.8	8.6 - 13.0
Diabetes	24.2	18.4 - 30.0	13.0	10.5 – 15.5
Heart Disease	20.5	14.7 - 26.2	6.0	4.4 – 7.6
Hypertension	60.2	53.7 - 66.7	43.8	39.9 – 47.7
Obesity	45.2	38.4 - 51.9	33.4	29.5 – 37.3

Definition of Diagnosed Depressive Disorder:

Prevalence of Diagnosed Depressive Disorder among Kentucky Adults (Age 18+), by Medicaid Managed Care Organization (MCO) Regions

Source: Kentucky Behavioral Risk Factor Surveillance System (BRFSS), 2011

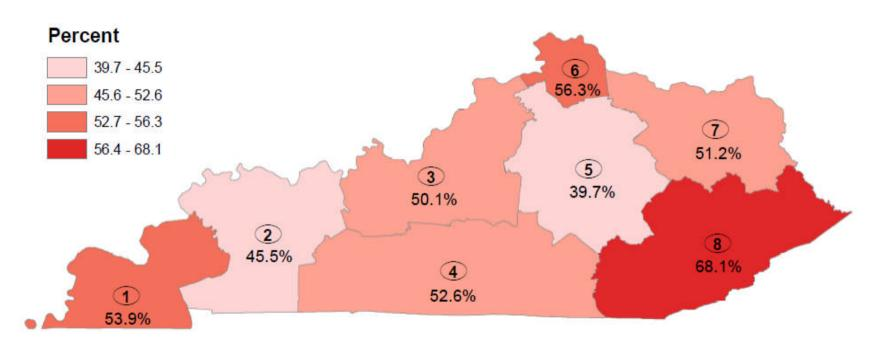


Statewide Prevalence: 19.7%

Definition of Diagnosed Depressive Disorder:

Prevalence of Arthritis among Adults (aged 18+) with a Diagnosed Depressive Disorder, by Medicaid Managed Care Organization (MCO) Regions

Source: Kentucky Behavioral Risk Factor Surveillance System (BRFSS), 2011

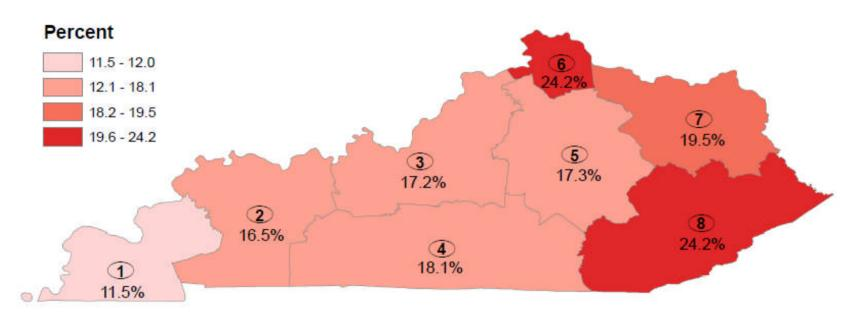


Statewide Prevalence: 51.3%

Definition of Diagnosed Depressive Disorder:

Prevalence of Diabetes among Adults (aged 18+) with a Diagnosed Depressive Disorder, by Medicaid Managed Care Organization (MCO) Regions

Source: Kentucky Behavioral Risk Factor Surveillance System (BRFSS), 2011



Statewide Prevalence: 18.6%

Definition of Diagnosed Depressive Disorder: